FUNDTRACKER TRENDWATCH

Good to be mega

Even though mega-fund size has been shrinking year-over-year

ata for the first seven months of 2017 shows the real estate fundraising market is continuing to slow, and as it slows, fund size is decreasing with it. Megafunds — those funds holding a final closing

- Mega-funds accounted for 62 percent of capital raised YTD 2017
- Mega-funds accounted for 23 percent of funds closed YTD 2017
- Mega-fund average size is decreasing

after raising \$1 billion or more in commitments — have seen their average size fall more than non-mega-funds. But when looking at who still raises the most capital, it's obvious that it is still good to be mega..

As of Aug. 1, 2017, real estate investment funds had closed on \$49.6 billion. At this time last year, \$53.1 billion had been raised. Mega-funds accounted for 55 percent of that total in 2016, and 62 percent in 2017.

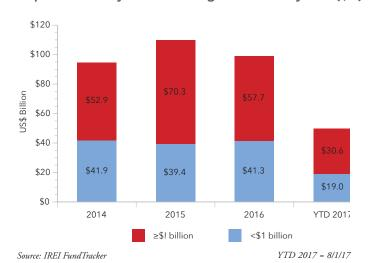
Mega-funds holding a final close year-to-date 2017 account for a higher percentage of the market than those closing in the same time period last year because there are more of them, not because they are bigger. In 2016, mega-funds accounted for 18 percent of the number of funds closing. So far in 2017, they account for 23 percent..

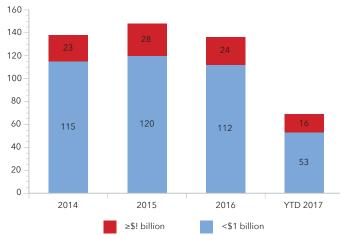
The most striking chart below illustrates the shrinking mega-fund size. They are still definitely mega, and every now and then a mega-mega-fund closes, but on average, they are reverting to sizes seen years earlier. Back in 2015, the average mega-fund raised \$2.5 billion. That average fell slightly to \$2.4 billion last year. As of Aug. 1, 2017, mega-funds are averaging \$1.9 billion — and that includes the \$8.9 billion Blackstone REP Europe V. These average sizes compare to \$330.8 million and \$369.1 million for funds raising less than \$1 billion in 2015 and 2016, respectively. YTD 2017 sees non-mega-funds coming in at an average size of \$358.3 million.

Mega-funds closing YTD 2017 have seen their average time from launch to close tick up, while the average time in the marketplace has decreased for funds under \$1 billion. Mega-funds took an average of 14.4 months in 2015 and 13.6 months in 2016 to close. This number has risen to 16.2 months YTD 2017. Non-mega-funds are currently taking 16.0 months to close, on average.

This could all change, of course, if several mega-funds close in the next five months. Based on the data currently in front of us, however, the growth of mega-funds seems to be slowing along with the overall market.

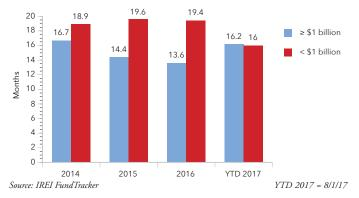
Capital raised by funds holding final close by size (\$B) Number of funds holding final close by size



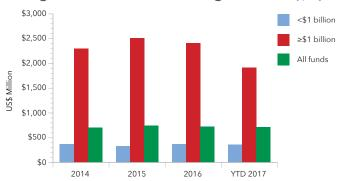


Source: IREI FundTracker YTD 2017 = 8/1/17

Average time to close based on fund size



Average fund size of funds holding final close (\$M)



Source: IREI FundTracker YTD 2017 = 8/1/17

Largest real estate funds closed 1/1/17 - 8/1/17

Fund Name	Total Raised	Region
Blackstone Real Estate Partners Europe V	\$8.90 billion	Europe
Kildare European Partners II	\$1.95 billion	Europe
TCI Real Estate Partners Fund II,	\$1.90 billion	Global
Cerberus Institutional Real Estate Partners IV	\$1.80 billion	Global
Orion European Real Estate Fund V	\$1.62 billion	Europe

Source: IREI FundTracker

Funds closed Jan. 1 - Aug. 1, 2017

from the IREI NEWSLINE

- Only one in four real estate investors in Europe believes that the current market cycle will peak soon and that the initial rate of return on real estate will start to rise again, according to the findings of the latest property investment climate study by <u>Union Investment</u>.
- Peakside Capital has a third fund, PREF III, in the market, which will pursue the same value-add and opportunistic pan-European fund strategy as its predecessor.
- ➤ Patrizia has launched a new fund with a target investment volume of €480 million through €550 million (\$570 million through \$653 million) on behalf of Kenzo Japan Real Estate GmbH, Munich and with Kenzo Capital Corp., Tokyo as the asset manager.
- Artemis Real Estate Partners has held a final close for its Artemis Healthcare Fund 1, which raised \$475 million of total equity, exceeding its \$300 million goal and giving it \$1.2 billion of buying power.
- ➤ The \$195.4 billion Florida State Board of Administration has committed \$100 million in Carlyle Realty Partners VIII, an opportunistic real estate fund, and \$100 million to Carlyle Property Investors, a core-plus open-ended vehicle that launched in 2015.
- ➤ The \$27 billion Texas County & District Retirement

 System has committed \$50 million to Prime Storage
 Fund II.

To view the latest real estate, infrastructure and real assets headlines, go to the <u>IREI Newsline</u>.

Information in this report has been drawn from IREI's proprietary FundTracker database. Online subscriptions are available. Click here for more information.

FUNDTRACKER TRENDWATCH

A report by Institutional Real Estate, Inc.

www.irei.com

Author: Sheila Hopkins

For IREI FundTracker database subscription information, please contact Cynthia Kudren, c.kudren@irei.com, +1 917-620-4666

Institutional Real Estate FundTracker TrendWatch is published by Institutional Real Estate, Inc. 24 times a year. The publisher is not engaged in rendering tax, accounting or other professional advice through this publication. No statement in this issue is to be construed as a recommendation to buy or sell any security or other investment. Some information presented in this publication has been obtained from third-party sources considered to be reliable. Sources are not required to make representations as to the accuracy of the information, however, and consequently, the publisher cannot guarantee its accuracy.

© 2017 Institutional Real Estate, Inc. • All rights reserved.

Copyright Information: The contents of this publication are protected under federal copyright law, which makes it illegal to reproduce in whole or in part any publication without the publisher's written permission.