## **FUNDTRACKER TRENDWATCH**

### **Energy funds dominating market**

Nearly all infra funds launched YTD 2015 have an energy focus

ccording to the World Economic Forum, the world's population will hit 9 billion by the year 2030. To support this population level, an estimated \$5 trillion per year needs to be invested in global infrastructure. This

is about \$100 trillion over the next two decades.

- Energy funds account for 57 percent of capital since 2013
- Transportation and water funds have hardest time closing
- Energy fund targets increase each year

Unfortunately, not all infrastructure needs are equal in the eyes of investors. While a growing population might need clean water and efficient transportation systems, investors are focused on energy — renewables, pipelines, grids and other power infrastructure. In the past three years, 57 percent of infrastructure activity, as measured by the launching and closing of funds, focused on

energy infrastructure.

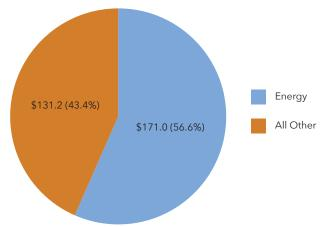
Even the remaining 43 percent was heavily influenced by energy. Diversified and Other funds come in second and third, respectively, behind energy-focused funds in both launched and closed funds for the past three years. When looked at closely, however, nearly all diversified funds have an energy component, as do "other"

funds, which are often made up of an energy infrastructure focus plus a utility component or even a real estate component. Energy investments really are crushing the competition.

Although energy and diversified vehicles dominated funds launched and closed in 2014, the year also saw a variety of sector-specific funds launched. Water, transportation and social infrastructure were offered, at least giving investors a small choice when looking at the risk-return profile of different infrastructure sectors. YTD 2015, however, has seen capital aggregating almost entirely in the energy sector. Only one fund launched this year excludes energy completely. All others are either energy focused or include energy as one of their diversified possibilities.

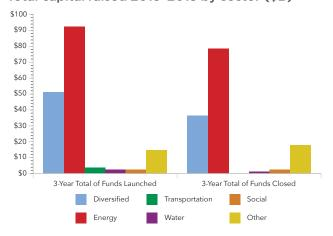
What does this mean for the infrastructure market? It pretty much means that government entities looking to the private sector to solve their infrastructure needs will have to look elsewhere. Investors simply do not see an appropriate riskadjusted return in transportation, utilities or social infrastructure. Of course, economics can change and so can investor focus, but funding that needed \$5 trillion per year via private investment looks pretty unlikely — unless all that is needed is energy.

#### Total capital raised 2013–2015 by sector (\$B)



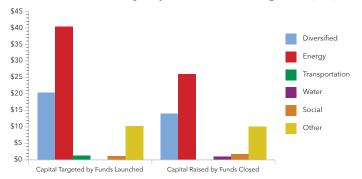
Source: IREI FundTracker

#### Total capital raised 2013-2015 by sector (\$B)



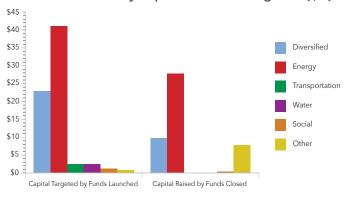
Source: IREI FundTracker

#### 2013 sector focus by capital raised or targeted (\$B)



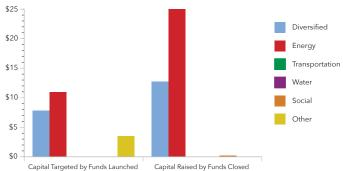
Source: IREI FundTracker

#### 2014 sector focus by capital raised or targeted (\$B)



Source: IREI FundTracker

#### 2015 sector focus by capital raised or targeted (\$B)



Source: IREI FundTracker

# from the IREI NEWSCLOUD

- Bluefield European Solar Fund (BESF), a new solar investment vehicle to be advised by Bluefield Partners, has announced its intention to list on the London Stock Exchange and raise €200 million (\$220 million) for PV acquisitions.
- Wind farming in Australia suffered another setback with the government banning its A\$10 billion (\$7.4 billion) renewable energy fund from investing in the industry.
- Indian PE unit to launch \$500 million infrastructure fund.
- KKR has announced the final closing of KKR Global Infrastructure Investors II, raising \$3.1 billion in equity commitments.
- ➤ Copenhagen Infrastructure Partners has held a €2 billion (\$2.21 billion) final close for its new investment fund, Copenhagen Infrastructure II K/S.
- ➤ Nearly four years after <u>George Osborne</u> announced a flagship scheme to persuade pension funds to invest billions of pounds in hundreds of new transport and energy projects, it has raised just £1 billion (\$1.55 billion).
- China halted power flows from solar panels for the first time as congestion on its electricity grid prevented renewable energy from reaching customers.

To view the latest real estate, infrastructure and real assets headlines, go to the <u>IREI NewsCloud</u>.

 $Information\ in\ this\ report\ has\ been\ drawn\ from\ IREI's\ proprietary\ Fund Tracker\ database.\ Online\ subscriptions\ are\ available.\ Click\ \underline{here}\ for\ more\ information.$ 

### FUNDTRACKER TRENDWATCH

A report by Institutional Real Estate, Inc.

www.irei.com

Author: Sheila Hopkins

For IREI FundTracker database subscription information, please contact Cynthia Kudren, c.kudren@irei.com, +1 917-620-4666

**Institutional Real Estate FundTracker TrendWatch** is published by Institutional Real Estate, Inc. 52 times a year. The publisher is not engaged in rendering tax, accounting or other professional advice through this publication. No statement in this issue is to be construed as a recommendation to buy or sell any security or other investment. Some information presented in this publication has been obtained from third-party sources considered to be reliable. Sources are not required to make representations as to the accuracy of the information, however, and consequently, the publisher cannot guarantee its accuracy.

© 2015 Institutional Real Estate, Inc. • All rights reserved.

**Copyright Information:** The contents of this publication are protected under federal copyright law, which makes it illegal to reproduce in whole or in part any publication without the publisher's written permission.