FUNDTRACKER TRENDWATCH

Infrastructure fundraising times jump

Average fund took nearly 20 percent longer to close in 2016 than 2015

he average time for infrastructure private equity funds to be on offer from start to finish has steadily fallen since 2012, reaching a low of 15.4 months in 2015. That year, the trimmed mean, which drops the top

- Average fundraising closing times have risen to 18.2 months
- European funds closed faster than others
- Mega-funds close in 15.2 months, on average

and bottom 5 percent, was even lower at 13.8 months, with the median coming in at a remarkable 11.0 months. In the years to come, however, we might very well look back on 2015 as the benchmark to compare all other years to, as 2016 tells a very different story.

Infrastructure funds reaching a final close in 2016 had been fundraising for an average of 18.2 months. That falls to 17.6 months when using a trimmed mean, while the median falls a

bit further to 16.5 months. Funds closing in 2016 took longer to close than any year since 2012, when it took an average of 18.8 months to close. The extension of average fundraising time likely reflects the difficulty managers face in finding appropriate deals. Investors see no reason to commit additional capital when current allocations have not yet been called.

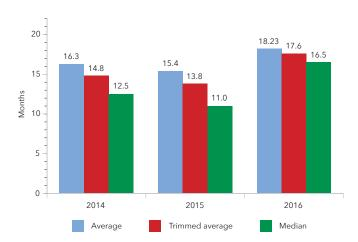
The four fastest-closing 2016 funds were all European, led by the \$3.8 billion Antin Infrastructure Partners III, which opened and closed in one month. Paradoxically, the fund in the market the longest — 52 months — was also European.

Asia Pacific funds closed in the shortest amount of time, averaging 12.5 months. However, there were only two funds from this region, so the average does not tell us as much as knowing that one fund took eight months while the other took 17 months to close. European funds that held final closings last year averaged 15.9 months in the market. Global funds averaged 19.0 months, while North American funds were in the market 22.7 months.

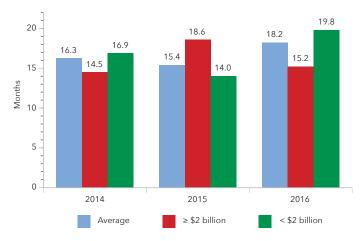
Mega-funds closing in 2016 and raising \$2 billion or more — 10 funds — reached a final close in 15.2 months, on average, while those raising less than \$2 billion averaged 19.8 months to close. 2014 also saw mega-funds closing faster than non-mega-funds, but 2015 found mega-funds taking nearly 4.5 months longer to close than non-mega-funds.

Debt funds are gaining traction, but they are still taking longer to close than equity funds. On average, debt funds were in the market for 20.3 months compared to equity funds at 17.9 months.

Average time in the market for closed funds

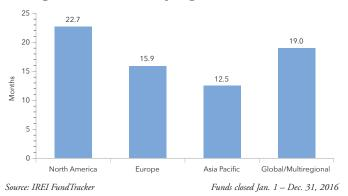


Average time in the market for closed funds by size

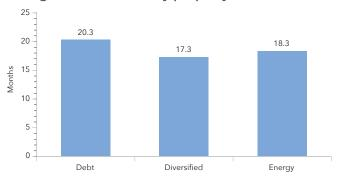


Source: IREI FundTracker Source: IREI FundTracker

Average time in market by region



Average time in market by property focus



Source: IREI FundTracker

Funds closed Jan. 1 - Dec. 31, 2016

Average time in market: debt vs. equity



Source: IREI FundTracker

Funds closed Jan. 1 – Dec. 31, 2016

from the IREI NEWSCLOUD

- ➤ BP Plc is weighing plans to update as many as 200 of its U.S. wind turbines with newer, higher-capacity equipment, a move that would represent the company's biggest investment in renewable energy since its last wind farm came online in 2012.
- A Brazilian federal judge granted an injunction against the \$5.2 billion acquisition of Nova Transportadora do Sudesteon by a consortium led by <u>Brookfield Asset Management</u> on grounds that the sale wasn't sufficiently publicized to foster competition.
- ➤ The first-ever competitive auction in the <u>wind energy</u> <u>sector</u> in India has received an overwhelming response from project developers, with the tender being oversubscribed 2.6 times.
- ➤ The state of California put forth its initial list of priority infrastructure projects which total \$100 billion worth of investment and encompasses road, levee, bridge, port, train and public transit projects to the National Governor's Association for consideration by the federal government.
- ➤ Pueblo, Colo., and Moab, Utah, became the 22nd and 23rd cities in the U.S. to commit to a transition to 100 percent renewable energy.

To view the latest real estate, infrastructure and real assets headlines, go to the <u>IREI NewsCloud</u>.

Information in this report has been drawn from IREI's proprietary FundTracker database. Online subscriptions are available. Click here for more information.

FUNDTRACKER TRENDWATCH

A report by Institutional Real Estate, Inc.

www.irei.com

Author: Sheila Hopkins

For IREI FundTracker database subscription information, please contact Cynthia Kudren, c.kudren@irei.com, +1 917-620-4666

Institutional Real Estate FundTracker TrendWatch is published by Institutional Real Estate, Inc. 24 times a year. The publisher is not engaged in rendering tax, accounting or other professional advice through this publication. No statement in this issue is to be construed as a recommendation to buy or sell any security or other investment. Some information presented in this publication has been obtained from third-party sources considered to be reliable. Sources are not required to make representations as to the accuracy of the information, however, and consequently, the publisher cannot guarantee its accuracy.

© 2017 Institutional Real Estate, Inc. • All rights reserved.

Copyright Information: The contents of this publication are protected under federal copyright law, which makes it illegal to reproduce in whole or in part any publication without the publisher's written permission.